"SLOPE" SHELF BRACKET – F/SLOPING WALLS

"Slope" is an ideal shelf bracket solution for roof top apartments, bathrooms, living rooms, offices or shops where you have sloping walls. The "Slope" can be used for both wood & glass shelves.

Specifications:

May be used on walls from 0 - 66 degrees Max depth of shelf: 45 cm.

Max load: 30 kg. when using 2 brackets.

Size: 335 x 113 x 23,5 mm. (L/H/W)

DENMARK- high quality furniture fittings

Material: Stainless Steel 304

Item No.:

Brushed # 22.02.800 Polished # 22.02.801 Raw # 22.02.802

Incl.:

2 Socket Screws M6x8mm DIN 7984

2 x CSK Chipboard Screws 5 x 50mm

2 Plastic Wall Plugs Ø8 x 50mm

1 x 4mm L-shaped Hex Key

2 Flat Washers

3 x Suction Pads F/Glass Shelves

1 x Installation manual



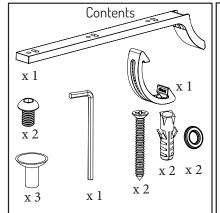


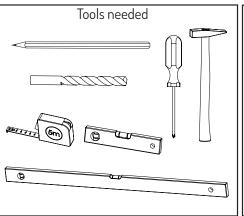


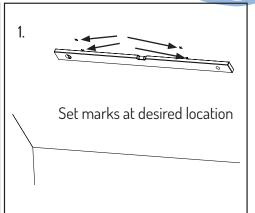


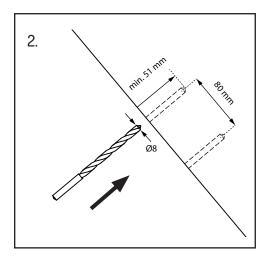
"SLOPE" SHELF BRACKET - "HOW TO DO!"

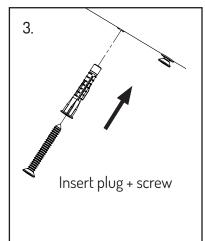


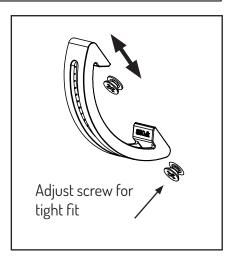


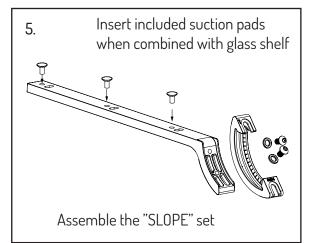


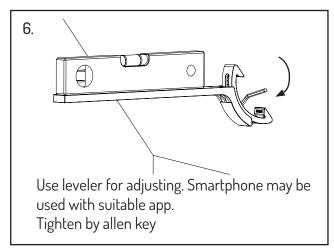


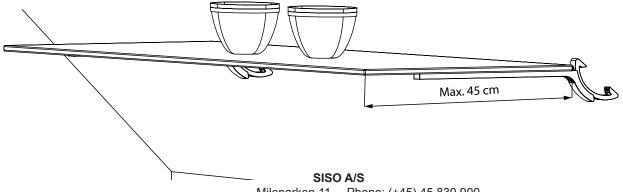












Mileparken 11 Phone: (+45) 45 830 900 DK - 2740 Skovlunde (Copenhagen) Fax: (+45) 45 830 444

Denmark E-mail: siso@siso.dk Web: www.siso.dk