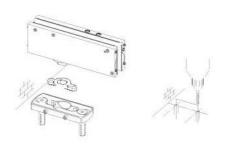
31.80216.21 Hydraulic hinge VERTO VT 101E10 NF Indoor

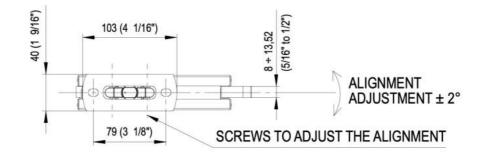
aluminium Material: Finish: chrome effect Mounting: door at the bottom Glass thickness: 8 - 13.52 mm Sales unit (SU): St Unit package: 1.00 Shape: square Glass processing: Notch Carrying capacity: 100 kg/pair

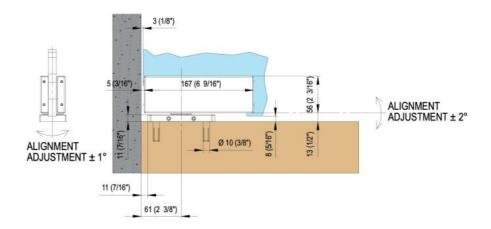
only suitable for indoor doors. Unica Indoor has 3 functions: regulation of the closing speed, adjustment of the end swing and 3-dimensional bearing adjustment. Locking at 0° / +90° / -90°, automatic closing from +80° and -80°, max. door width 1000 mm, for temperatures from -15°C to + 50°C

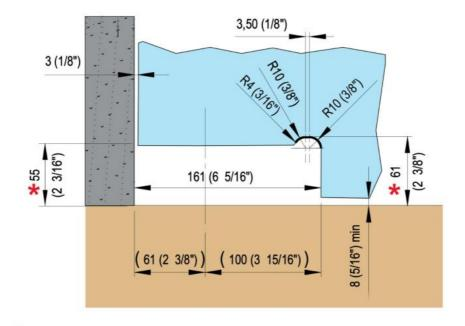












* DISTANZA DA TERRA - DISTANCIA DESDE EL SUELO DISTANCE FROM THE FLOOR - ABSTAND VOM BODEN DISTANCE AU SOL